Dargate Polychromes

Designs Circa 1830

BY MARGO KRAGER









Free Pattern Download Available

1384 Broadway New York, NY 10018 Tel. (800) 223-5678 • andoverfabrics.com

Dargate Polychromes Quilt



8016-K

Introducing Andover Fabrics new collection: **DARGATE POLYCHROMES** by Margo Krager Quilt designed by Jean Ann Wright

Backing

*includes binding

Quilt finishes 59" x 72"

Contrasting light and medium prints give this throw-size quilt its focus. The piecing is simple enough for this to be a first-time quilt.

Cutting Directions

Note: Read assembly directions before cutting patches. All measurements are cut sizes and include ½" seam allowances. Strips and borders are cut the exact lengths required plus ½" seam allowances. WOF designates the width of fabric from selvedge to selvedge (approximately 42" wide).

Fabric A

Fussy-cut (3) strips 5½" x 28½"

Fabric B

- Cut (2) side borders 3½" x 64½", cut lengthwise
- Cut (2) top/bottom borders 41/2" x 591/2", cut lengthwise
- Cut (2) strips 5" x 281/2", cut lengthwise
- Cut (2) t/b borders 5" x 311/2", cut lengthwise

Fabric C

- Cut (2) side borders $4\frac{1}{2}$ " x $54\frac{1}{2}$ ", cut lengthwise first
- Cut (2) t/b borders 51/2" x 531/2", cut crosswise and pieced
- Cut (2) strips $2\frac{1}{2}$ " x $28\frac{1}{2}$ ", cut crosswise

Fabric D

- Cut (2) side borders 31/2" x 461/2", cut lengthwise
- Cut (2) t/b borders $4\frac{1}{2}$ " x $45\frac{1}{2}$ ", cut lengthwise
- Cut (6) strips 2½" x 46" for binding, cut lengthwise

Fabric E

- Cut (2) side borders 4½" x 38½", cut crosswise and pieced
- Cut (2) t/b borders 41/2" x 391/2", cut crosswise and pieced

Fabric F

- Cut (2) sashes 1" x 311/2", cut crosswise
- Cut (6) sashes 1" x 281/2"

Backing

Cut (2) panels 34" x 80", pieced to fit quilt top with overlap on all sides

Fabric Requirements					
		Yardage	Red	Blue	Black
Fabric A	setting	1 yard	8016-R	8016-B	8016-K
Fabric B	setting	2 yards	8017-R	8017-B	8017-K
Fabric C	setting	1¾ yards	8018-R	8018-B	8018-K
*Fabric D	setting	$1\frac{1}{2}$ yards	8019-R	8019-B	8019-K
Fabric E	setting	5/8 yard	7792-TL	7792-RL	7792-N
Fabric F	setting	3/8 yard	7795-TL	7795-TL	7795-N

4³/₄ yards 8016-R

Making the Quilt

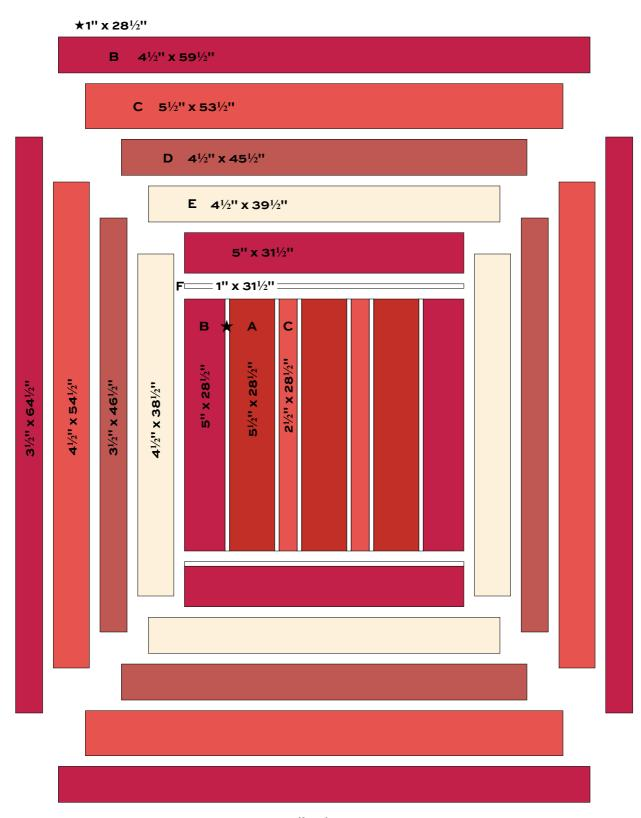
1. Referring to the Quilt Diagram, join Fabric B, A, and C strips with Fabric F 28½" sashes in the order shown. Sew a Fabric F 31½" sash to a Fabric B 31½" border. Sew to the top of the quilt. Repeat on the bottom.

8016-B

2. Sew remaining borders in the order shown, sewing the side borders on first in each "round."

Finishing the Quilt

3. Layer the quilt with batting and backing and baste. Quilt in the ditch around borders and strips. Quilt around the printed motifs as you wish. Bind to finish the quilt.




Quilt Diagram

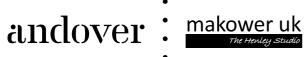
Dargate Polychromes

BY MARGO KRAGER





*Indicates fabrics used in featured quilt pattern. Fabrics shown are 25% of actual size.



Free Pattern Download Available

1384 Broadway New York, NY 10018 Tel. (800) 223-5678 • andoverfabrics.com